

Specifications

Illumination/observation system	Reflectance; di:8°, de:8° (diffused illumination, 8-degree viewing), equipped with simultaneous measurement of SCI (specular component included) / SCE (specular component excluded) Conforms to CIE No.15, ISO7724/1, ASTME1164, DIN5033 Teil7 and JIS Z8722 condition C standard. Transmittance : di:0°, de:0° (diffused illumination, 0-degree viewing) Conforms to CIE No.15, ASTME1164 and DIN5033 Teil7 standard.	
Light-receiving element	Silicon photodiode array (dual 40 elements)	
Spectral separation device	Diffraction grating	
Wavelength range	360 to 740 nm	
Wavelength pitch	10 nm	
Half bandwidth	Approx.10 nm	
Reflectance range	0 to 200%; resolution: 0.01%	
Sphere size	ø152 mm	
Light source	4 pulsed xenon lamps	
Minimum interval between measurements	Normal SCI/ SCE measurement: 4 sec. Transmittance measurement: 3 sec. UV-cut/ UV-adjusted measurement: 5 sec.	
Measurement/ illumination area	LAV : ø25.4 mm/ ø30 mm MAV : ø8 mm/ ø11 mm SAV : ø4 mm/ ø7 mm } (Selectable)	
Repeatability	When white calibration plate is measured 30 times at 10-sec. intervals after white calibration has been performed; Spectral reflectance: Standard deviation within 0.1% Colorimetric values: Standard deviation within ⊿E*ab 0.02	

Inter instrument agreement	Mean ⊿E*ab 0.15 (SCI) Average for 12 BCRA Series II color tiles compared to values measured with master body.		
UV adjustment	Instantaneous numerical adjustment		
UV cut filter	400 nm cutoff and 420 nm cutoff		
Transmittance chamber	Width: 133 mm; depth: approx. 50 mm; measurement dia.: approx. 17 mm Transmission sample holder (Optional accessory): Sample holder for both plate-shaped and liquid samples (removable)		
Interface	USB 1.1		
Power	AC100 to 240 V 50/60 Hz (Using included AC adapter)		
Operating temperature/ humidity range (*1)	13 to 33°C, relative humidity 80% or less (at 35°C) with no condensation		
Storage temperature/ humidity range	0 to 40°C, relative humidity 80% or less (at 35°C) with no condensation		
Size (WxHxD)	CM-3600A 244 x 205 x 378 mm, CM-3610A 300 x 597 x 315 mm		
Weight	CM-3600A 11.5 kg, CM-3610A 16.5 kg		

isplays shown are for illustration purposes only

Notes a shown are to initiate to purpose only. he specifications and drawings given here are subject to change without prior notice. ONICA MINOLTA and the Konica Minolta logo and the symbol mark, and "The essentials of imaging" re registered trademarks or trademarks of KONICA MINOLTA HOLDINGS, INC.

Worldwide support network



Osaka, Japan

French Office

Addresses and telephone/rax numbers are subject to change without notice. For the latest contact information please refer to the KONICA MINOLTA SENSING Worldwide Offices web page :

KONICA MINOLTA SENSING, INC. Konica Minolta Sensing Americas, Inc Konica Minolta Sensing Europe B.V.

UK Office Italian Office Swiss Office Nordic Office Polish Office Konica Minolta (CHINA) Investment Ltd. SE Sales Division Beijing Branch Guangzhou Branch Chongqing Office Qingdao Office Wuhan Office Konica Minolta Sensing Singapore Pte Ltd. KONICA MINOLTA SENSING, INC. Seoul Office

New Jersey, U.S.A. European Headquarter /BENELUX German Office Phone : 88 Nieuwegeir München, G Roissy CDG, Warrington Milan, Italy Dietikon, Ś Västra Fröl Wroclaw, P Shanghai, (Beijing, Chi Guangdong Chongqing Shandong, Hubei, Chi Singapore Seoul, Kore



SAFETY PRECAUTIONS For correct use and for your safety, be sure to read the instruction manual before using the instrument. Always connect the instrument to the specified power supply voltage. Improper connection may cause a fire or electric shock



Certificate No : JQA-E-80027

88-473-2656 (in USA), in, Netherlands Germany , France n, United Kingdom ý witzerland lunda, Sweden Poland China og, China g, China g, China ja	201-236-4300 (outside USA) Phone: +31(0)30 248-1193 Phone: +49(0)89 4357 156 0 Phone: +33(0)1 493-82519 Phone: +44(0)1925 467300 Phone: +44(0)143 322-9800 Phone: +44(0)13 3050-01 Phone: +46(0)21-5489 0202 Phone: +86-(0)21-5489 0202 Phone: +86-(0)20-3826 4220 Phone: +86-(0)23-6773 4988 Phone: +86-(0)523-6079 1871 Phone: +86-(0)27-8544 9942	Fax: 201-785-2482 Fax: +31(0)30 248-1280 Fax: +49(0)89 4357 156 99 Fax: +33(0)1 493-84771 Fax: +44(0)125 711143 Fax: +39 02 39011.223 Fax: +41(0)43 322-9809 Fax: +46(0)31 474945 Fax: +486(0)71 734 52 10 Fax: +86-(0)21-5489 0005 Fax: +86-(0)21-5489 0005 Fax: +86-(0)20-8522 1241 Fax: +86-(0)23-6773 4799 Fax: +86-(0)23-6773 4799 Fax: +86-(0)23-8079 1873 Fax: +86-(0)27-8544 9991		
Ind	Phone : +65 6563-5533	Fax : +65 6560-9721		
ea	Phone: +82(0)2-523-9726	Fax : +82(0)2-523-9729		
m. http://konjaaminalta.com/instrumenta/shout/natwork				

http://konicaminolta.com/instruments/about/network

9242-4868-32 BBDAPK Printed in Japan



SPECTROPHOTOMETER **CM-3600A/CM-3610A**

Built for Precision. Compact yet powerful.





Outstanding Performance through Innovative Technology

CM-3600A Horizontal Spectrophotometer

- Highly accurate, reliable and rugged
- Versatile instrument for most colorimetric applications
- Simple operation

CM-3610A Vertical Spectrophotometer for best application support

- Speeds up textile and paper measurements
- Ideal for non-contact measurements such as powders, pigments
- Quick sample handling and measurement

©2011 KONICA MINOLTA SENSING, INC.

The essentials of imaging

Spectrophotometers CM-3600A and CM-3610A: High-Accuracy Color Measurement in the Laboratory and for Production

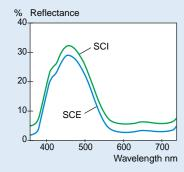
Spectrophotometers CM-3600A and CM-3610A inherit the innovative Konica Minolta Innovative Optical System technology used in the highly popular CM-3600d/CM-3610d. maintaining their high accuracy and excellent performance while offering USB communication and other improvements. * CM-3600A and CM-3610A are computer-controlled. Software such as optional SpectraMagic[™]NX required.

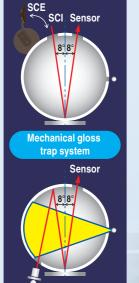
> 378 mm 14-7/8 in

Simultaneous SCI/SCE measurement

By firing two xenon lamps in guick succession, the patented Numerical Gloss Control (SCI/ SCE) system of the CM-3600A and CM-3610A eliminates the need for a mechanical gloss trap while providing virtually simultaneous SCI and SCE measurements and enabling the calculation of 8° gloss.

SCI: Specular component included SCE: Specular component excluded

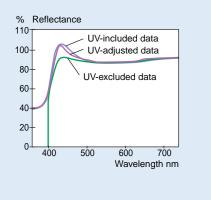




merical Gloss Contr

UV adjustment for accurate measurements of fluorescent materials

Accurate measurement of materials such as paper or cloth treated with fluorescent whitening agents (FWA) requires precise control of the UV component and its effects. The Numerical UV Control method used by the CM-3600A and CM-3610A provides such control by combining results from flashes of two xenon lamps (one with full UV energy, the other with UV energy removed by a 400 nm or 420 nm UVcutoff filter) using proprietary calculations. This method eliminates the need for mechanical filter positioning, and enables UV adjustment by Whiteness Index, Tint, Brightness, or UV profile.





Paper treated with FWA

Brighter, clear sample viewing system



Opening the sample viewer provides a clear, illuminated view of the sample at the measurement port. On the CM-3600A, this view is reflected in a mirror so that you can view it easily even while seated.

Improved CM-3600A sample holder

CM-3600A: Compact footprint

fits easily on your desk

The CM-3600A has about the same footprint as laptop computer

or a sheet of B4 paper so it can fit easily where space is limited.

22121 mm

CM-3600A



Sample holder opens 90° for easy positioning of thick samples and is equipped with a "soft-close" mechanism that prevents it from slamming shut and possibly damaging samples.

3 measurement areas for diverse needs



Masks for the CM-3600A's three measurement areas (SAV: Ø4 mm, MAV: Ø8 mm, and LAV: Ø25.4 mm) are included as standard accessories, so you can select the one that fits your measurement requirements.

205 mm

8-1/16 in.

CM-3610A unique features

The vertical-type CM-3610A retains most of the features of the CM-3600A plus some unique features.

Sample holder - Easier handling of sheet materials



The CM-3600A/CM-3610A can measure both the reflectance of opaque objects and the transmittance of transparent or translucent solid materials such as plastics. With accessories, the CM-3600A can even measure the transmittance of liquids. * Liquid measurements not possible with CM-3610A



Reflectance Measurement: The CM-3600A/CM-3610A employs di:8°, de:8° geometry (diffuse illumination, 8° viewing) which conforms to ISO, CIE, ASTM, DIN, and JIS standards.

SpectraMagic[™]NX (Optional) Supports Windows®XP/Vista/7

SpectraMagic[™]NX enables you to perform comprehensive color inspection and analysis of incoming raw materials, inprocess production, and outbound color-critical goods and materials in virtually any industry. With SpectraMagic[™]NX you can insert digital images with measured data. Measure samples in any of 8 universally accepted color spaces. Select from 16 illuminants, and up to 40 indices to determine specific color and appearance properties, such as strength, brightness, haze, yellowness, opacity and whiteness. You can even configure up to 8 customized color equations. Reports range from simple Pass/Fail to trend charts, histograms, color plots, and spectral graphs. SpectraMagic "NX comes with predefined templates, or you can create your own templates. For illustrations and explanations to understanding color and color measurement technology, there is a link to Konica Minolta's well-known and respected "Precise Color Communication", as well as step by step navigation help.



Direct measurement of powder materials

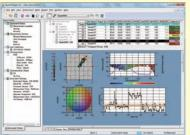


9

Reflectance and transmittance in one instrument



Transmittance Measurement: The CM-3600A CM-3610A employs the d:0° geometry (diffuse illumination, 0° viewing), which conforms to ISO, CIE, ASTM, and DIN standards.



· Windows® is a trademark of Microsoft Corporation in the USA and other countries.